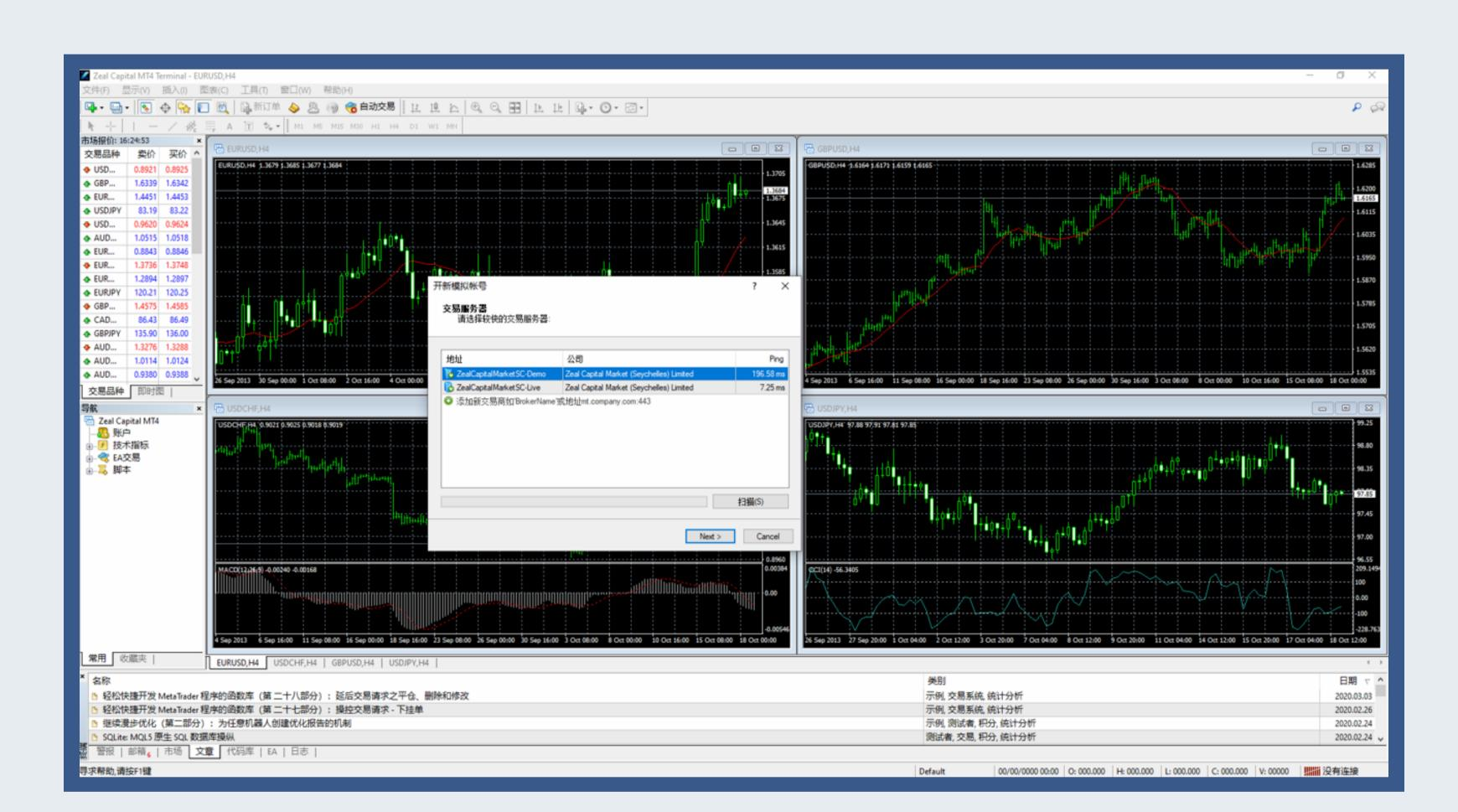


## MT4 Window User Guide

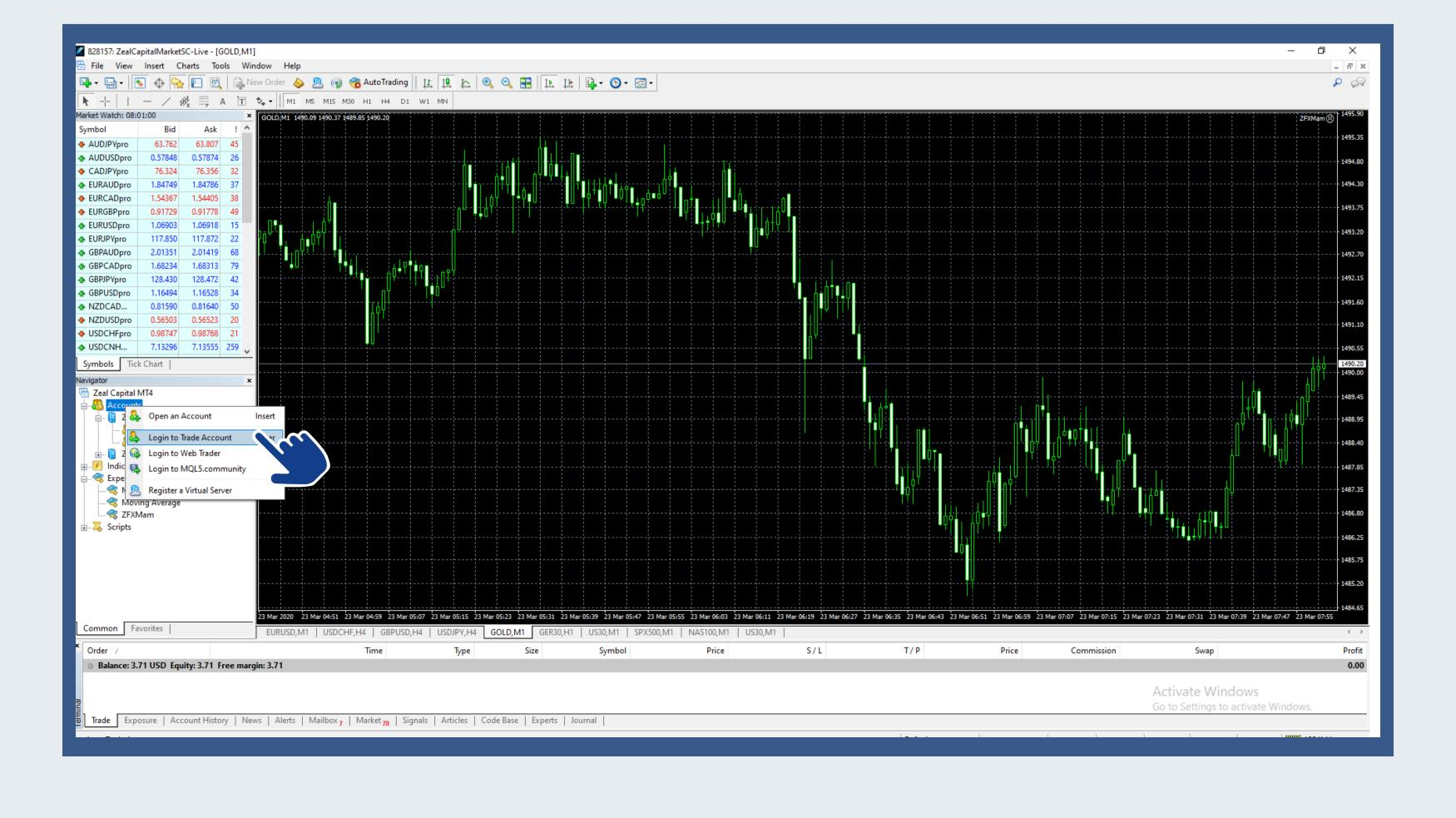
## ZFX MT4 Download Link

https://download.mql5.com/cdn/web/15208/mt4/zealcapitalmarketsc4setup.exe



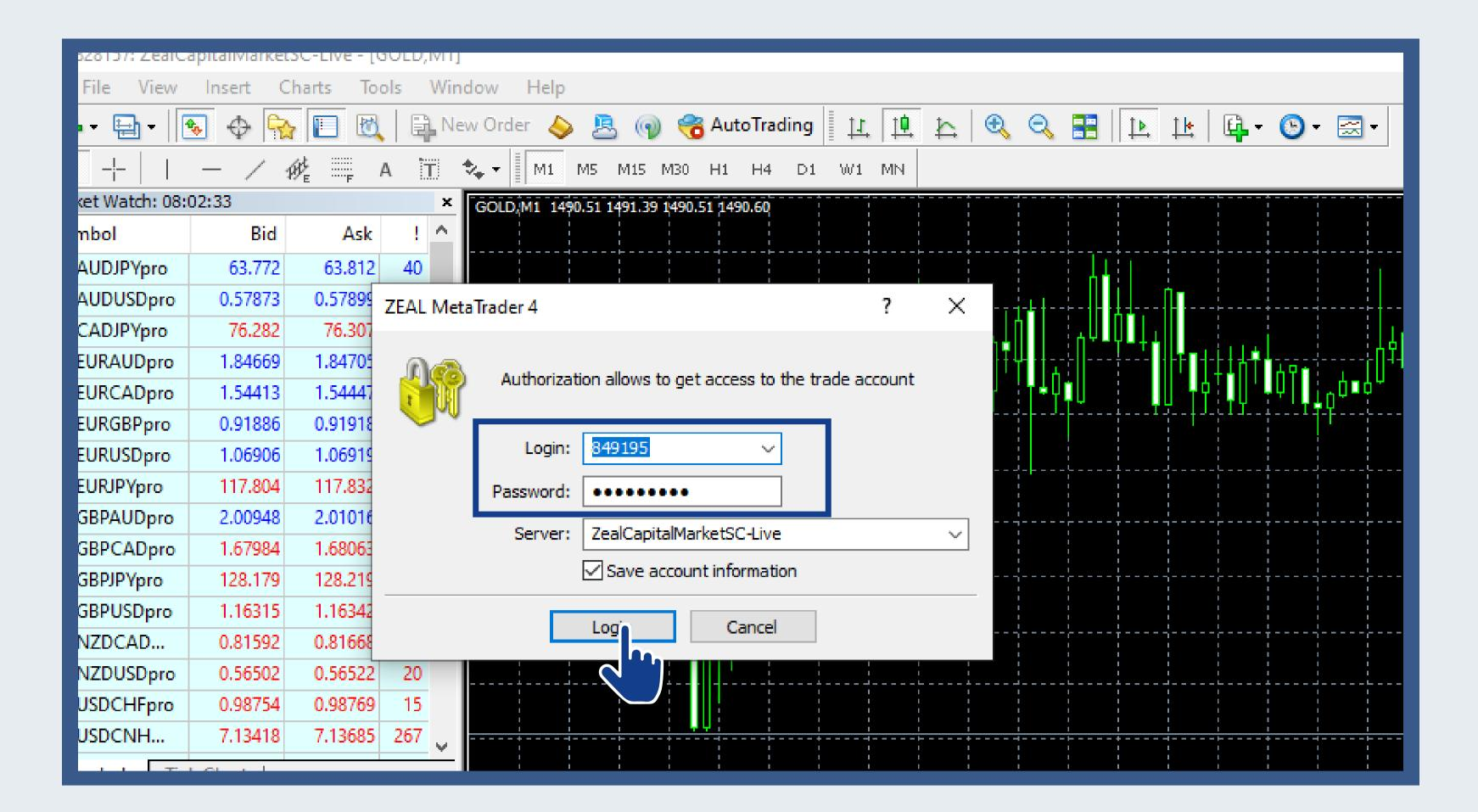


Launch MT4 Program, Right click Under"Navigator" > "Accounts" > "Login to Trading Account



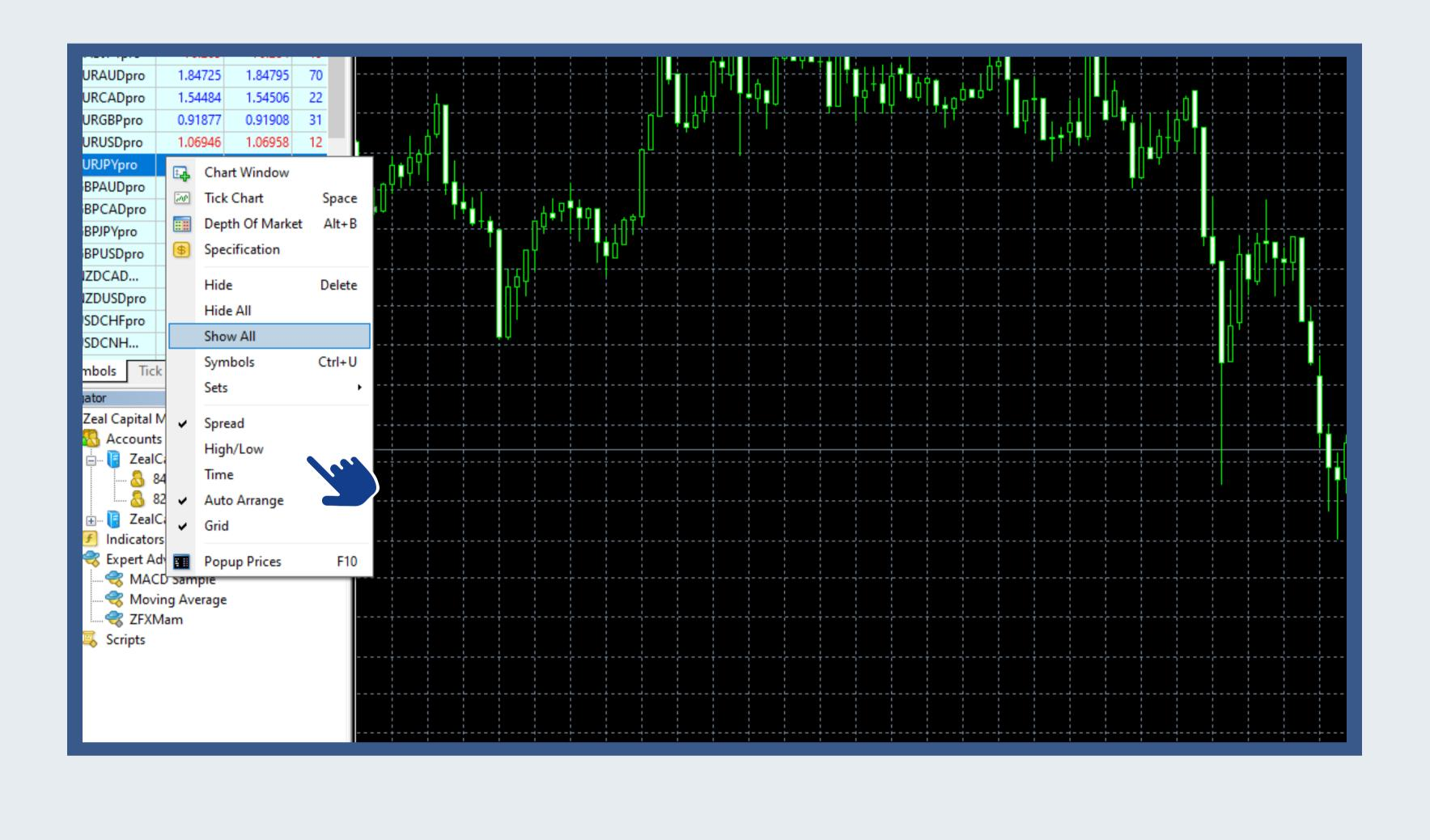


Input MT4 Account Number, Password and select "ZealCapitalMarketSC-Live" as server (MT4 initial password has been sent to your registered email)



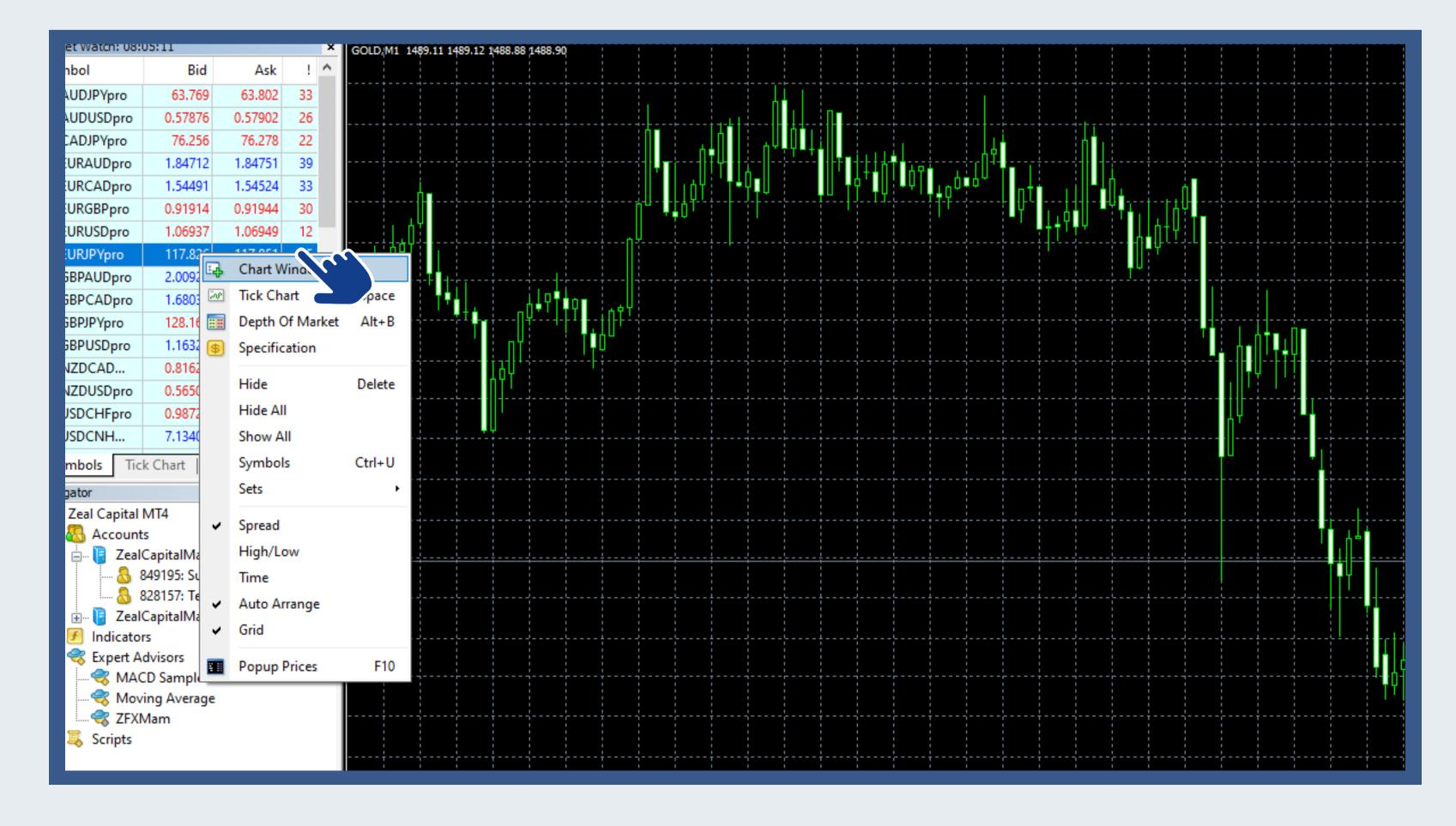


Show all product Under "Product Symbol" right click > "Show All".





Open Chart Under "Product Symbol", select a product > right click > "Chart Window"



After opening the chart, you can view as K-line chart, bar chart or line chart. You can also customise the duration according to your needs.

ozoron: zealcapitaliviarketoc-Live - [oolo,ivi1]				
File View Insert Charts Tools Window Help				
👍 न 🔄 न 🐼 🕂 🔂 🔲 🕅 🕅 🖓 New Order 🔌 🗷 🕢 🏀 AutoTrading 🛛 🕸 🗠 🔍 😫 🔍 🔍 👫 🔯 🕀 🗳 🖓 🖓 🖓				
🕨 - 🕂 🖉 - 🖉 - 🙀 🗮 A 📺 🍫 - 🛛 M1 M5 M15 M30 H1 H4 D1 W1 MN				
arket Watch: 08:05:11 × GOLD/M1 1489.11 1489.12 1488.88 1488.90				
ymbol	Bid	Ask ! 🛆	     	
AUDJPYpro	63.769	63.802 33		
AUDUSDpro	0.57876	0.57902 26		· · · · · · · · · · · · · · · · · · ·
<ul> <li>CADJPYpro</li> </ul>	76.256	76.278 22		
EURAUDpro	1.84712	1.84751 39		····☆····☆····☆····☆····☆····☆····☆··
EURCADpro	1.54491	1.54524 33		· · · · · · · · · · · · · · · · · · ·
EURGBPpro	0.91914	0.91944 30		
EURUSDpro	1.06937	1.06949 12		
EURJPYpro	2 0001	Chart Window		
GBPAUDpro	2.0030		C	
GBPCADpro	1.6803 🔤	Tick Chart	Space	이는 사실 수요 한 유민물리가 있는 것을 수입할 것 같아요. 한 것을 가지 않는 것을 수 있다. 않는 것을 것을 것을 수 있는 것을 것을 수 있다. 않는 것을 것을 것을 수 있다. 않는 것을 것을 것을 수 있다. 않는 것을 것을 것을 것을 것을 수 있다. 않는 것을
GBPJPYpro	128.16	Depth Of Market	Alt+B	
GBPUSDpro	1.1632 🛞	Specification		╡┊╴╴┇╴╴┇┇ <mark>╷</mark> ╢╢┇╴╴┇╴╢ <mark>╢</mark> Ѱ ╷┪╍╍╍╔╍╍╸┇┱┓┫╿┥┪╍╍╍╔╍╍╸┝╁╍╍╍┪╍╍╍╔╍╍╍┧╍╍╍╔╍╍╍╆╍╍╍┪╍╍╍╬╍╍╍┟╍╍╍╬╍╍╍┪╍╍╍╔╍╍
NZDCAD	0.8162	Hide	Delete	
NZDUSDpro	0.5650	Hide All		
USDCHFpro	0.9872	Show All		
	c Chart	Symbols	Ctrl+U	

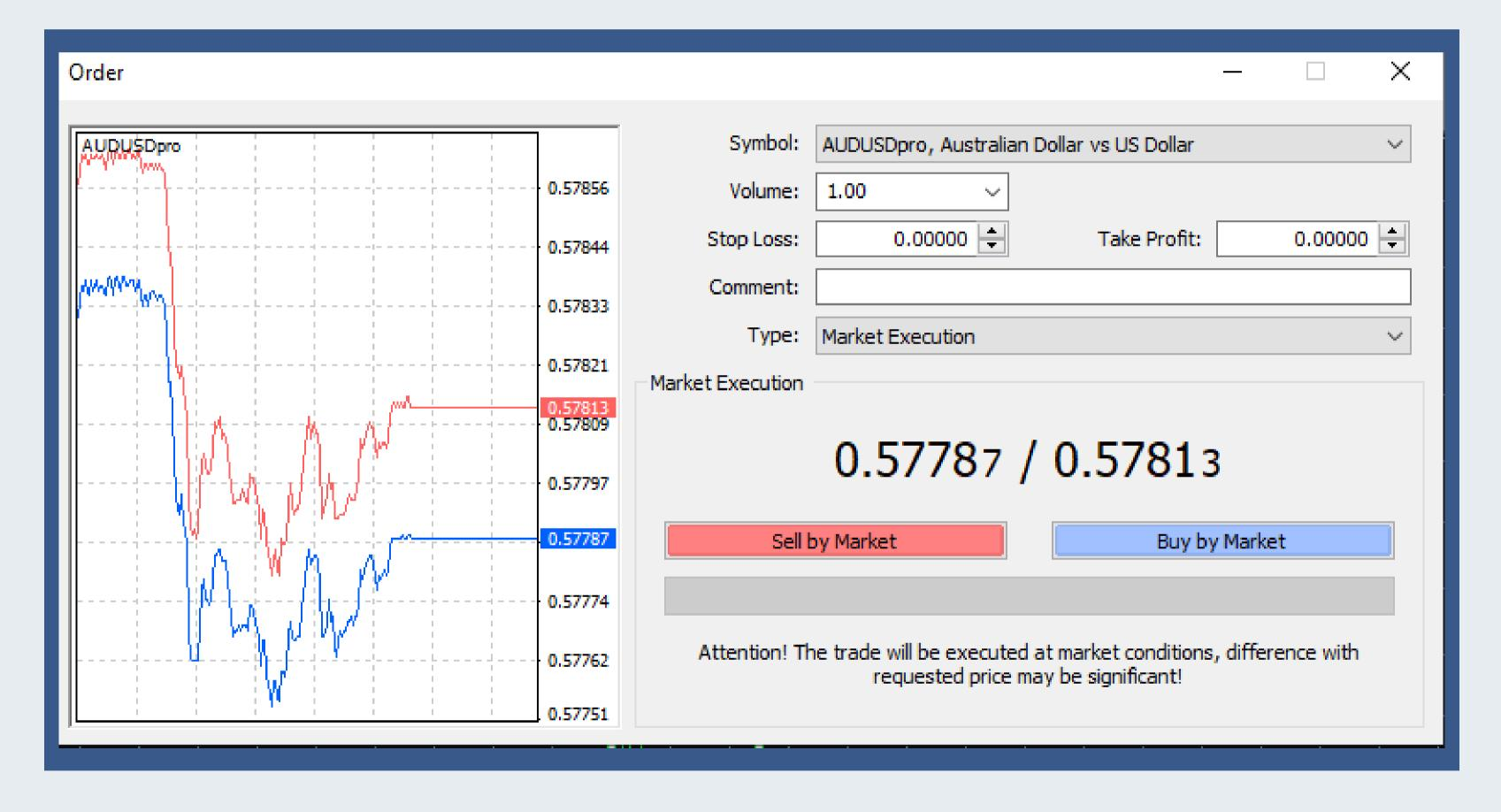
Trade Execution Under "Product Symbol", select a product > right click > "New Order"

 File
 View
 Insert
 Charts
 Tools
 Window
 Help

 Image: Image:



You may execute market order, modify trading lots, stop loss, target profit and set pending order in this page





## Check Account Status

You may check account balance, equity, trading history, current orders etc. in the bottom terminal

